Postal address: Phone: Fax: Email: Internet<sup>®</sup>

Delivery address: Mackenrodtstraße 14 36039 Fulda, Germany 36035 Fulda, Germany +49 661 6003-0 +49 661 6003-607 mail@jumo.net www.jumo.net

JUMO Instrument Co. Ltd. JUMO House Temple Bank, Riverway Harlow, Essex CM 20 2DY, UK +44 1279 63 55 33 Phone: +44 1279 62 50 29 Fax: Email: sales@jumo.co.uk Internet: www.jumo.co.uk

JUMO Process Control. Inc. 6733 Myers Road East Syracuse, NY 13057, USA Phone: +1 315 437 5866 +1 315 437 5860 Fax: Email: info.us@jumo.net Internet: www.jumousa.com



Data Sheet 202755

Page 1/17

# **JUMO CTI-500**

# Inductive Conductivity/Concentration and Temperature Transmitter with switch contacts

# Type 202755

# **Brief description**

The instrument is used for the measurement/control of conductivity or concentration in liquid media. It is particularly suitable for application in media where severe deposits of dirt, oil, grease or gypsum/lime precipitates are to be expected. The integrated temperature measurement enables fast and accurate temperature compensation, which is of special importance when measuring conductivity. Additional functions permit the combined changeover of measuring range and temperature coefficient.

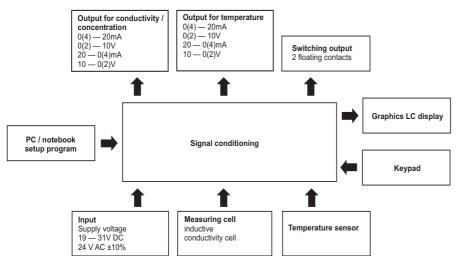
Two built-in switching outputs can be freely programmed to monitor conductivity/ concentration and/or temperature limits. It is also possible to assign alarm and control functions (dilution).

The instrument is operated either from the membrane keypad and plain-text graphics display (operator language can be changed over) or through the user-friendly PC setup program. The display can be read off by simply rotating the housing cover. This applies to the installation both in horizontally and vertically arranged pipes. By using the setup program, the instrument configuration data can be saved for plant documentation and printed out. To prevent any tampering, the instrument can also be supplied without keypad or display. In this case, the setup program is needed for programming.

The JUMO CTI-500 is available either as a combined unit (transmitter and measuring cell together in one unit) or as a split version (transmitter and cell connected by cable). The split version is particularly suitable for plant subjected to strong vibration and/or significant heat radiation at the measurement point, or for installation on sites that are difficult to access. Immersion models up to 2000 mm are available for application in open containers or sluices.

Typical areas of application: Freshwater and wastewater engineering, air conditioning systems and cooling tower monitoring (dilution control), rinsing baths (e.g. monitoring electroplating baths), inlet and final checks in factory water treatment plant, concentration monitoring, vehicle wash plant, etc.

# **Block structure**





# Key features

- · Activation of up to four ranges
- Activation of up to four temperature coefficients
- Concentration measurement of
  - caustic soda NaOH
  - nitric acid HNO<sub>3</sub>
  - a freely definable curve
  - (through the setup program)
- · Fast-response temperature sensor
- Temperature compensation
  - linear
  - natural water
  - individual characteristic (learning function)
- Operation
  - via keypad and LC display
  - through setup program
- Operator languages: English, French, German, Italian, Dutch, Spanish, Polish, Portuguese, Russian, Swedish
- · By using the setup program:
  - user-friendly programming plant documentation
- Learning function for the temperature coefficient
- Individual characteristic for concentration • indication
- Dilution control

 Delivery address:
 Mackenrodtstraße 14 36039 Fulda, Germany

 Postal address:
 36035 Fulda, Germany

 Phone:
 +49 661 6003-0

 Fax:
 +49 661 6003-607

 Email:
 mail@jumo.net

 Internet:
 www.jumo.net

 JUMO Instrument Co. Ltd. JUMO House Temple Bank, Riverway Harlow, Essex CM 20 2DY, UK Phone: +44 1279 63 55 33 Fax: +44 1279 62 50 29 Email: sales@jumo.co.uk Internet: www.jumo.co.uk JUMO Process Control, Inc. 6733 Myers Road East Syracuse, NY 13057, USA Phone: +1 315 437 5866 Fax: +1 315 437 5860 Email: info.us@jumo.net Internet: www.jumousa.com



Data Sheet 202755

Page 2/17

# **Functional description**

The inductive measurement method permits largely maintenance-free acquisition of the specific conductivity, even in the toughest media conditions. As opposed to the conductive measurement method, problems such as electrode decomposition and polarization do not occur.

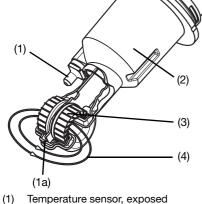
The conductivity is measured using an inductive probe. A sinusoidal a.c. voltage feeds the transmitting coil. Depending on the conductivity of the liquid to be measured, a current is induced in the receiver coil. The current is proportional to the conductivity of the medium.

# Instrument description

## Measuring cell

The measuring cell consists of a hermetically sealed polypropylene (PP) or polyvinylidenefluoride (PVDF) body inside which the two measurement coils are arranged. A bore in the measuring cell enables the medium to flow through. The measurement principle entails an inevitable electrical isolation between the sample medium and the signal output.

The measuring cell is largely unaffected by temperature and pressure variations.



- (1a) optionally: internal
- (2) Cell body in PP
- (3) Measurement coils
- (4) Liquid loop

## Exposed temperature sensor

The sensor (in a stainless steel sleeve) exhibits a very fast response to temperature variations. This is especially important for CIP processes (phase separation).

#### Internal temperature sensor

The sensor is integrated in the PP body. This construction ensures that no metal parts come into contact with the sample medium (important with corrosive media). However, temperature acquisition is somewhat slower here.

## Temperature compensation

Since conductivity largely depends on the temperature of the medium, it is usually necessary to compensate for the temperature effect.

The instrument allows both linear and nonlinear temperature compensation.

If required, temperature compensation can be switched off, for example, when the temperature conditions on the measurement site are stable or when temperature compensation is carried out in the software, in external evaluation devices (PLC or similar).

#### **Process connections**

To cover a wide variety of applications, the instrument can be supplied with different process connections (also as an immersion model), see dimensions.

# Installation at the measurement point

The operating position is generally unrestricted. However, it is essential to ensure that there is a continuous exchange of the sample liquid in the flow channel.

## Transmitter

The CTI-500 transmitter has been designed for use on site. A rugged housing protects the electronics and the electrical connections from corrosive environmental conditions (IP67).

A vent screw with a PTFE membrane prevents condensation.

# Operation

The JUMO CTI-500 can be operated either from the instrument keys and the graphics LC display and/or through the setup program from a PC or laptop.

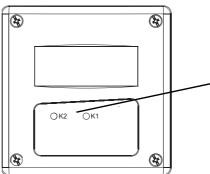
The instrument can be secured against unauthorized alteration by a password.

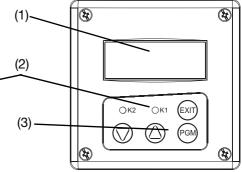
## Functions of the outputs

## Analog outputs

- One analog signal output for conductivity/ concentration and temperature respectively.
- The analog output signals are freely scalable (range start and end values).
- The response of the analog outputs to over/underrange or alarm can be programmed.
- Simulation of the signal output: The analog signal outputs can be freely set in the manual mode. Application: "Dry-run" start-up of the plant, trouble-shooting, servicing.

# **Displays and controls**





Version with a display

program

Operation/configuration from

the keys or through the setup

Version without a display Operation/configuration through the setup program only

- (1) Graphics LC display
- (2) LEDs for the switching status indication of the outputs K1 and K2
- (3) Keys

Delivery address:Mackenrodtstraße 14<br/>36039 Fulda, GermanyPostal address:36035 Fulda, GermanyPhone:+49 661 6003-0Fax:+49 661 6003-607Email:mail@jumo.netInternet:www.jumo.net

JUMO Instrument Co. Ltd. JUMO House Temple Bank, Riverway Harlow, Essex CM 20 2DY, UK Phone: +44 1279 63 55 33 Fax: +44 1279 62 50 29 Email: sales@jumo.co.uk Internet: www.jumo.co.uk

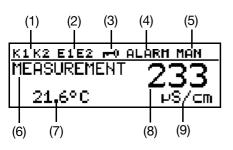
#### JUMO Process Control, Inc. 6733 Myers Road East Syracuse, NY 13057, USA Phone: +1 315 437 5866 Fax: +1 315 437 5860 Email: info.us@jumo.net Internet: www.jumousa.com

JUMO

Data Sheet 202755

Page 3/17

# **Graphics LC display**



- (1) Switching output 1 or 2 is active
- (2) Binary input 1 or 2 is operated
- (3) Keypad is inhibited
- (4) Alarm has been activated
- (5) Instrument is in manual mode
- (6) Instrument status
- (7) Temperature of medium
- (8) Conductivity measurement
- (9) Unit of conductivity measurement

# Switching outputs

The instrument features two floating switching outputs (solid-state relays) as standard.

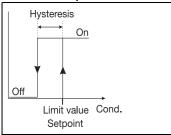
These can be used freely for monitoring the conductivity/concentration or the temperature.

The following functions can be assigned:

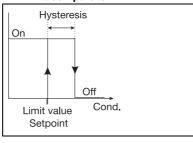
- Limit monitoring (MAX. or MIN. limit comparator) with programmable hysteresis
- Pulse function (the output switches briefly on reaching the switching point, then opens again).
- Pull-in and drop-out delay
- Inverted switching outputs
- Response to overrange/underrange or with activated measuring circuit monitoring (pull-in/drop-out).
- Galibration timer run down" signal.

# **Contact functions**

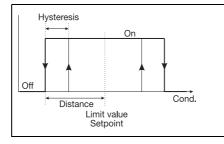
### MAX limit comparator



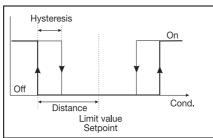




# Alarm window 1

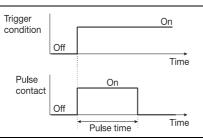


## Alarm window 2

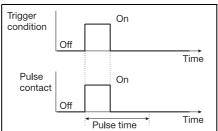


# Pulse contact

Trigger conditions longer than pulse time



## Pulse contact Trigger conditions shorter than pulse time



# **Binary inputs**

The two binary inputs serve to implement the following functions:

- Key inhibit
- HOLD mode
- 4-fold range changeover
- 4-fold temperature coefficient changeover
- Initiation of dilution function and biocide dosing

# **Special functions**

- The learning function for the temperature coefficient enables exact measurement of media with a non-linear characteristic. During a temperature change, the instrument "learns" the temperature coefficient of the present medium and stores the profile. The stored values then enable the correct indication of the temperature-compensated conductivity.
- Individual characteristic for concentration indication.

An individual characteristic with 20 interpolation points can be entered through the setup program. This function can be used to generate special characteristics for specific media (e.g. special detergents). This results in correct measurements that contribute to assuring the quality and saving costs.

- Dilution control Various processes that find their application in wet cooling towers are stored as sequence control (biocide dosing and subsequent inhibiting of dilution). Additional information can be found in the operating manual.
- Calibration timer

The calibration timer draws your attention to a calibration schedule. This function is activated by entering a number of days, after which recalibration has to be carried out (plant or operator requirement).

 Delivery address:
 Mackenrodtstraße 14 36039 Fulda, Germany

 Postal address:
 36035 Fulda, Germany

 Phone:
 +49 661 6003-0

 Fax:
 +49 661 6003-607

 Email:
 mail@jumo.net

 Internet:
 www.jumo.net

 JUMO Instrument Co. Ltd. JUMO House Temple Bank, Riverway Harlow, Essex CM 20 2DY, UK Phone: +44 1279 63 55 33 Fax: +44 1279 62 50 29 Email: sales@jumo.co.uk Internet: www.jumo.co.uk JUMO Process Control, Inc. 6733 Myers Road East Syracuse, NY 13057, USA Phone: +1 315 437 5866 Fax: +1 315 437 5860 Email: info.us@jumo.net Internet: www.jumousa.com



Data Sheet 202755

Page 4/17

# Function of the binary inputs

Setting parameters		Binary input 1	Binary input 2
Measuring range/ temperature coefficient changeover	Range1/TC1	open	open
	Range2/TC2	closed	open
	Range3/TC3	open	closed
	Range4/TC4	closed	closed
Key inhibit		closed	Х
"Hold" function		Х	closed
Start dilution function		close (edge 0 - 1)	open
Stop dilution function	n	open	close (edge 0 - 1)

# **Technical data**

## General

#### A/D converter

resolution: 15 bit sampling time: 500msec = 2 meas. per sec

#### Supply

For operation with SEL	V and
PELV circuits.	
As standard:	
19 - 31 V DC (24 V D	C nominal),
the instrument incorp	orates reverse-polarity
protection	
ripple:	< 5 %
extra code 844:	
24 V AC ±10 %, 50 $-$	60 Hz
power consumption	
with display:	≤ 3 W
power consumption	
without display:	≤ 2.6 W

### Rating of the solid-state relays

U < 50 V AC/DC

# l ≤ 200 mA

Electrical connection

plug-in screw terminals 2.5 mm<sup>2</sup> or M12 plug/socket connectors

# Display (option)

graphics LCD with background lighting; contrast is adjustable dimensions: 62 x 23 mm

#### Permissible ambient temp. (transmitter) -5 to +50 °C max. 93 % rel. humidity, no condensation

Permissible storage temp. (transmitter)

-10 to +75 °C max. 93 % rel. humidity, no condensation

Enclosure protection (transmitter) IP67

Housing polyamide (PA)

## Weight

depending on version and process connection

approx. 0.3 – 2 kg

# Conductivity/concentration transmitter

#### **Concentration measurement** (implemented in the instrument software)

- NaOH (caustic soda)
- 0 15 % by weight or 25 50 % by weight
  HNO<sub>3</sub> (nitric acid)
- 0 -25 % by weight or 36 82 % by weight
- customer-specific concentration curve, reely programmable through the setup program (see "special functions")

## Calibration timer

adjustable: 0 - 999 days (0 = off)

# Output signal for conductivity/ concentration

- 0 10 V / 10 0 V2 - 10 V / 10 - 2 V
- 0 20 mA / 20 0 mA 4 - 20 mA / 20 - 0.4 mA

# The output signal is freely scalable.

# **Burden** $\leq 500\Omega$ for current output

 $\geq 2k\Omega$  for voltage output

## Analog output with "Alarm" Low (0 mA / 0 V / 3.4 mA / 1.4 V)

or High (22.0 mA / 10.7 V) or a fixed setting

### Measuring ranges

Four ranges can be selected. One of these ranges can be activated via an external switch or a PLC.

Meas. ranges Transmitter	<b>Tolerance</b> (in % of range span)
0 – 500 µS/cm	
0 – 1000 µS/cm	
0 – 2000 µS/cm	
0 – 5000 µS/cm	
0 - 10 mS/cm	
0 – 20 mS/cm	<0.5 %
0 – 50 mS/cm	
0 - 100 mS/cm	
0 - 200 mS/cm	
0 - 500 mS/cm	
0 - 1000 mS/cm	
0 – 2000 mS/cm <sup>a</sup>	

<sup>a</sup> not compensated for temperature

#### Note:

The overall tolerance is made up of the tolerance of the transmitter + the tolerance of the sensor.

## **Temperature transmitter**

## Temperature acquisition

manually -200 to 25.0 to 150  $^\circ\text{C}/^\circ\text{F}$  or automatically

- Temperature measuring range -200 to 150 °C/°F
- 200 10 100 0,

#### Characteristic linear

Accuracy

 $\leq$  0.5 % of measuring range

### Ambient temperature error

≤ 0.1 %/ °C

### Response time

with exposed temperature sensor  $t_{09} \leq 6 \; \text{sec}$  with internal temperature sensor  $t_{09} \leq 2 \; \text{min}$ 

### Output signal for temperature

 $\begin{array}{l} 0 - 10 \ V \, / \, 10 - 0 \ V \\ 2 - 10 \ V \, / \, 10 - 2 \ V \\ 0 - 20 \ mA \, / \, 20 - 0 \ mA \\ 4 - 20 \ mA \, / \, 20 - 0.4 \ mA \\ \end{array}$  The output signal is freely scalable within the range -20 to +200 °C. The sensor can be applied within the range -10 to +100 °C.

# Burden

 $\leq 500\Omega$  for current output  $\geq 2k\Omega$  for voltage output

 Delivery address:
 Mackenrodtstraße 14 36039 Fulda, Germany

 Postal address:
 36035 Fulda, Germany

 Phone:
 +49 661 6003-0

 Fax:
 +49 661 6003-607

 Email:
 mail@jumo.net

 Internet:
 www.jumo.net

 JUMO Instrument Co. Ltd. JUMO House Temple Bank, Riverway Harlow, Essex CM 20 2DY, UK Phone: +44 1279 63 55 33 Fax: +44 1279 62 50 29 Email: sales@jumo.co.uk Internet: www.jumo.co.uk

#### JUMO Process Control, Inc. 6733 Myers Road

East Syracuse, NY 13057, USA Phone: +1 315 437 5866 Fax: +1 315 437 5860 Email: info.us@jumo.net Internet: www.jumousa.com



Data Sheet 202755

Page 5/17

## Analog output for "Alarm"

Low (0 mA / 0 V / 3.4 mA / 1.4 V) or High (22.0 mA / 10.7 V) or a fixed setting

# Temperature compensation

Reference temperature

15 to 30  $^{\circ}$ C, adjustable

# Temperature coefficient

0.0 to 5.5 %/°C, adjustable

# Compensation range

-20 to 150 °C

# Function

- linear
- natural water (EN 27 888)
- non-linear (learning function, see special functions)

## Sensor

#### Material

PP (polypropylene), suitable for foodstuffs **Note:** 

Temperature, pressure and sample medium affect the life of the cell!

## Temperature of the sample medium

Process- connection	max. temperature
168 706	60 °C
169 607 617 690	80 °C short term 100 °C

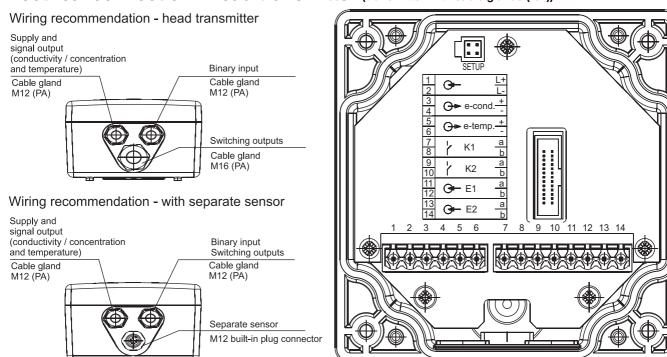
## Pressure

10 bar max. at 20 °C 6 bar max. at 60 °C

Measuring range Sensor	<b>Tolerance</b> (in % of range span)	
0 — 500 µS/cm	<1%	
0 — 1000 µS/cm		
0 — 2000 µS/cm		
0 — 5000 µS/cm		
0 - 10 mS/cm		
0 – 20 mS/cm	<0.5%	
0 – 50 mS/cm		
0 – 100 mS/cm		
0 – 200 mS/cm		
0 – 500 mS/cm		
0 — 1000 mS/cm	<1%	
0 – 2000 mS/cm <sup>a1</sup>		

<sup>a</sup> not compensated for temperature.

# Electrical connection - head transmitter (transmitter with cable glands (-82))



Delivery address: Mackenrodtstraße 14 36039 Fulda, Germany Postal address: 36035 Fulda, Germany Phone: +49 661 6003-0 Fax: +49 661 6003-607 Email: mail@jumo.net Internet: www.jumo.net JUMO Instrument Co. Ltd. JUMO House Temple Bank, Riverway Harlow, Essex CM 20 2DY, UK Phone: +44 1279 63 55 33 Fax: +44 1279 62 50 29 Email: sales@jumo.co.uk Internet: www.jumo.co.uk JUMO Process Control, Inc. 6733 Myers Road East Syracuse, NY 13057, USA Phone: +1 315 437 5866 Fax: +1 315 437 5860 Email: info.us@jumo.net Internet: www.jumousa.com



Data Sheet 202755

Page 6/17

Supply	Terr	ninal assignment	Symbol
Supply	1	L+	L+ L-
(with reverse-polarity protection)	2	L-	
			1 2

Outputs	Terr	minal assignment	Symbol
Analog signal output: conductivity/ concentration (electrically isolated)	3 4	+ -	3 4 0 0 + -
Analog signal output: temperature (electrically isolated)	5 6	+ -	5 6 0 0 + -
Switching output K1 (floating)	7 8		
Switching output K2 (floating)	9 10		9 10

Binary inputs	Terminal assignment	Symbol
Binary input E1	11 12	
Binary input E2	13 14	

Delivery address: Mackenrodtstraße 14 36039 Fulda, Germany Postal address: 36035 Fulda, Germany Phone: +49 661 6003-0 Fax: +49 661 6003-607 Email: mai@jumo.net Internet: www.jumo.net JUMO Instrument Co. Ltd. JUMO House Temple Bank, Riverway Harlow, Essex CM 20 2DY, UK Phone: +44 1279 63 55 33 Fax: +44 1279 62 50 29 Email: sales@jumo.co.uk Internet: www.jumo.co.uk JUMO Process Control, Inc. 6733 Myers Road East Syracuse, NY 13057, USA Phone: +1 315 437 5866 Fax: +1 315 437 5860 Email: info.us@jumo.net Internet: www.jumousa.com

Transmitter with separate sensor



Data Sheet 202755

Page 7/17

# Electrical connection (transmitter with M12 connectors (-83))

# Head transmitter

Connector I	Connector II	Connector I	Connector II
Supply and signal output for conductivity / concentration	Signal output for temperature and binary input Switching outputs	Supply and signal output for conductivity / concentration	Signal output for temperature and binary input Switching outputs
M12 built-in plug connector, 5-pole	M12 built-in socket connector 8-pole Blind grommet	M12 built-in plug connector, 5-pole	M12 built-in socket connector 8-pole <u>Connector III</u> inductive sensor M12 built-in plug connector 8-pole

Supply	Connector	Assignment	Symbol
Supply (with reverse-polarity protection)	I	L + L-	L+ L- 0 0     1 2

Outputs	Connector	Assignment	Symbol
Analog signal output: conductivity/ concentration (electrically isolated)	1		
Analog signal output: temperature (electrically isolated)	II		
Switching output K1 (floating)	11		
Switching output K2 (floating)	11		

Binary inputs	Connector	Assignment	Symbol
Binary input E1	1 11		Conn. II
Binary input E2	1 11		Conn. II

Postal address: Phone: Fax: Email: Internet:

Delivery address: Mackenrodtstraße 14 36039 Fulda, Germany 36035 Fulda, Germany +49 661 6003-0 +49 661 6003-607 mail@jumo.net www.jumo.net

JUMO Instrument Co. Ltd. JUMO House Temple Bank, Riverway Harlow, Essex CM 20 2DY, UK Phone: +44 1279 63 55 33 Fax: +44 1279 62 50 29 Email: sales@jumo.co.uk Internet: www.jumo.co.uk

JUMO Process Control, Inc. 6733 Myers Road East Syracuse, NY 13057, USA Phone: +1 315 437 5866 Fax: +1 315 437 5860 Fax: Email: info.us@jumo.net Internet: www.jumousa.com

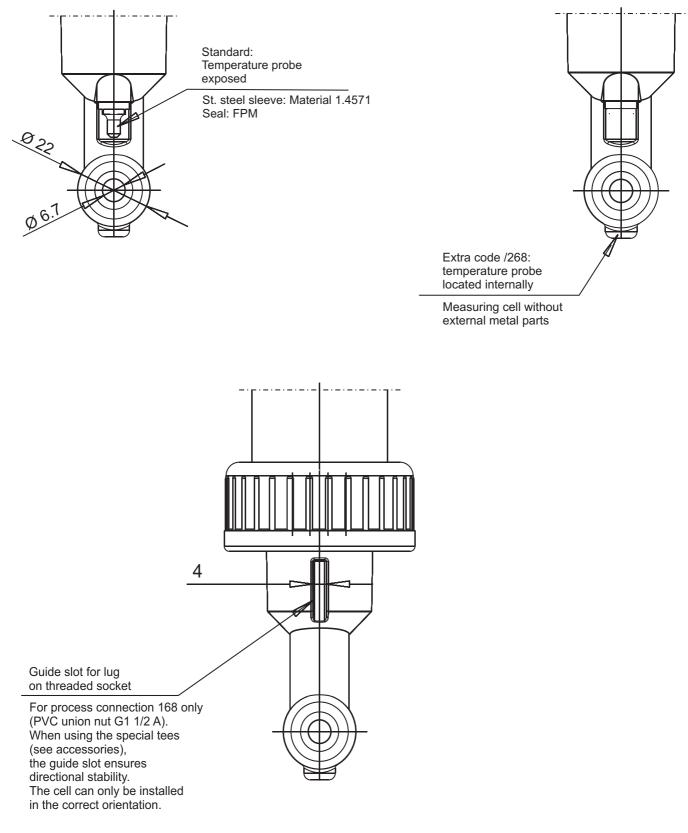


Data Sheet 202755

Page 8/17

# **Dimensions**

# Sensor (detail)



 Delivery address:
 Mackenrodtstraße 14 36039 Fulda, Germany

 Postal address:
 36035 Fulda, Germany

 Phone:
 +49 661 6003-0

 Fax:
 +49 661 6003-607

 Email:
 mail@jumo.net

 Internet:
 www.jumo.net

 JUMO Instrument Co. Ltd. JUMO House Temple Bank, Riverway Harlow, Essex CM 20 2DY, UK Phone: +44 1279 63 55 33 Fax: +44 1279 62 50 29 Email: sales@jumo.co.uk Internet: www.jumo.co.uk JUMO Process Control, Inc. 6733 Myers Road East Syracuse, NY 13057, USA Phone: +1 315 437 5866 Fax: +1 315 437 5860 Email: info.us@jumo.net Internet: www.jumousa.com

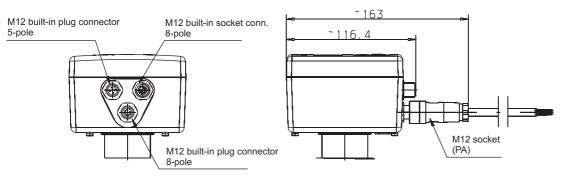


Data Sheet 202755

Page 9/17

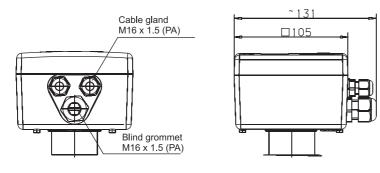
# **Dimensions**

# Transmitter with M12 plug connectors and M12 socket connectors



# Transmitter with M16 cable gland

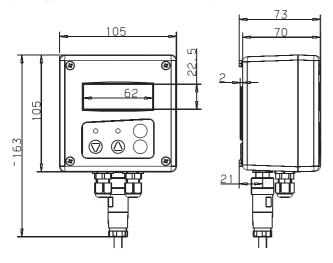
(only for the "head transmitter" model)



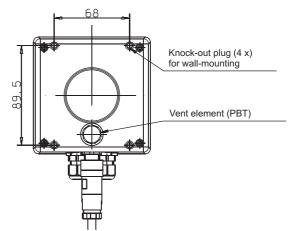
# Version:

# Transmitter with separate sensor (split version)

(basic type extensions /20, /25, /60 or /65)



**Drilling diagram** 



 Delivery address:
 Mackenrodtstraße 14 36039 Fulda, Germany

 Postal address:
 36035 Fulda, Germany

 Phone:
 +49 661 6003-0

 Fax:
 +49 661 6003-607

 Email:
 mail@jumo.net

 Internet:
 www.jumo.net

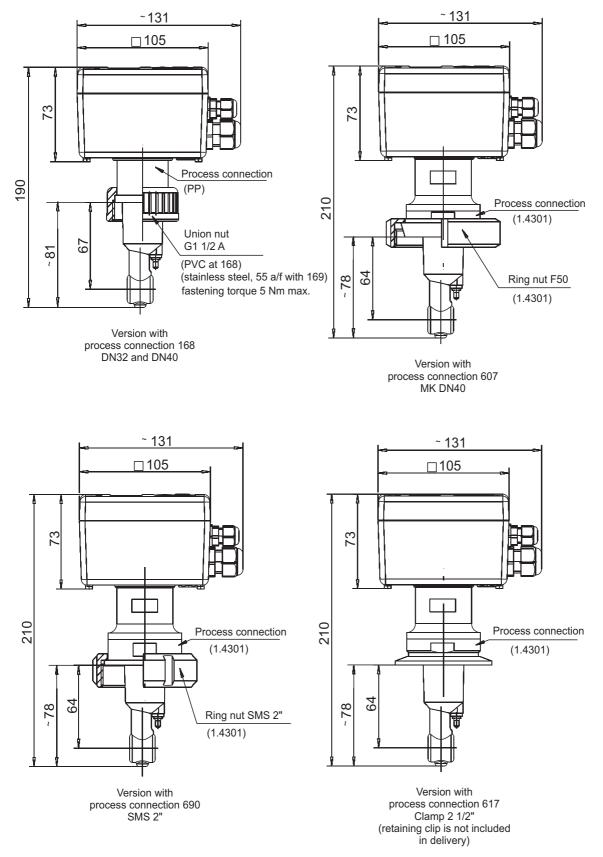
 JUMO Instrument Co. Ltd. JUMO House Temple Bank, Riverway Harlow, Essex CM 20 2DY, UK Phone: +44 1279 63 55 33 Fax: +44 1279 62 50 29 Email: sales@jumo.co.uk Internet: www.jumo.co.uk JUMO Process Control, Inc. 6733 Myers Road East Syracuse, NY 13057, USA Phone: +1 315 437 5866 Fax: +1 315 437 5860 Email: info.us@jumo.net Internet: www.jumousa.com



Data Sheet 202755

Page 10/17

# **Dimensions / Process connections (head transmitter)**



 Delivery address:
 Mackenrodtstraße 14 36039 Fulda, Germany

 Postal address:
 36035 Fulda, Germany

 Phone:
 +49 661 6003-0

 Fax:
 +49 661 6003-607

 Email:
 mail@jumo.net

 Internet:
 www.jumo.net

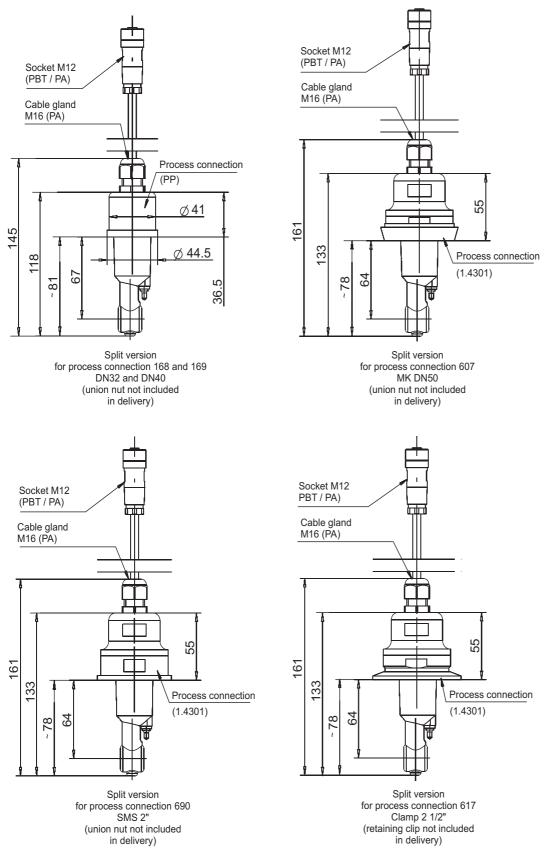
 JUMO Instrument Co. Ltd. JUMO House Temple Bank, Riverway Harlow, Essex CM 20 2DY, UK Phone: +44 1279 63 55 33 Fax: +44 1279 62 50 29 Email: sales@jumo.co.uk Internet: www.jumo.co.uk JUMO Process Control, Inc. 6733 Myers Road East Syracuse, NY 13057, USA Phone: +1 315 437 5866 Fax: +1 315 437 5860 Email: info.us@jumo.net Internet: www.jumousa.com



Data Sheet 202755

Page 11/17

# Dimensions / Process connections (separate sensor)



 Delivery address:
 Mackenrodtstraße 14 36039 Fulda, Germany

 Postal address:
 36035 Fulda, Germany

 Phone:
 +49 661 6003-0

 Fax:
 +49 661 6003-607

 Email:
 mail@jumo.net

 Internet:
 www.jumo.net

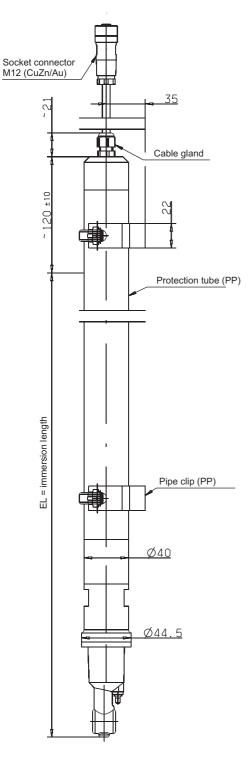
 JUMO Instrument Co. Ltd. JUMO House Temple Bank, Riverway Harlow, Essex CM 20 2DY, UK Phone: +44 1279 63 55 33 Fax: +44 1279 62 50 29 Email: sales@jumo.co.uk Internet: www.jumo.co.uk JUMO Process Control, Inc. 6733 Myers Road East Syracuse, NY 13057, USA Phone: +1 315 437 5866 Fax: +1 315 437 5860 Email: info.us@jumo.net Internet: www.jumousa.com



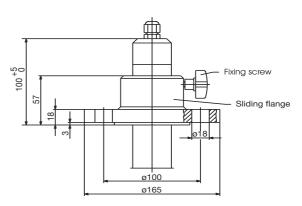
Data Sheet 202755

Page 12/17

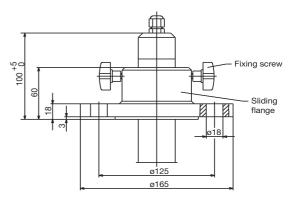
# Dimensions (separate sensor as immersion model)



Split version for process connection 706 immersion model (pipe clips included in delivery)



Optional accessory: flange DN32, part no. 00083375



Optional accessory: flange DN50, part no. 00083376

 Delivery address:
 Mackenrodtstraße 14 36039 Fulda, Germany

 Postal address:
 36035 Fulda, Germany

 Phone:
 +49 661 6003-0

 Fax:
 +49 661 6003-607

 Email:
 mail@jumo.net

 Internet:
 www.jumo.net

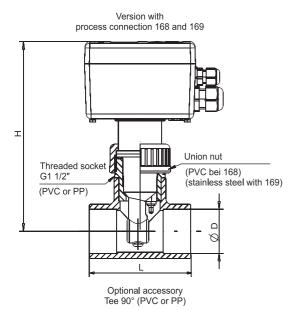
 JUMO Instrument Co. Ltd. JUMO House Temple Bank, Riverway Harlow, Essex CM 20 2DY, UK Phone: +44 1279 63 55 33 Fax: +44 1279 62 50 29 Email: sales@jumo.co.uk Internet: www.jumo.co.uk JUMO Process Control, Inc. 6733 Myers Road East Syracuse, NY 13057, USA Phone: +1 315 437 5866 Fax: +1 315 437 5860 Email: info.us@jumo.net Internet: www.jumousa.com



Data Sheet 202755

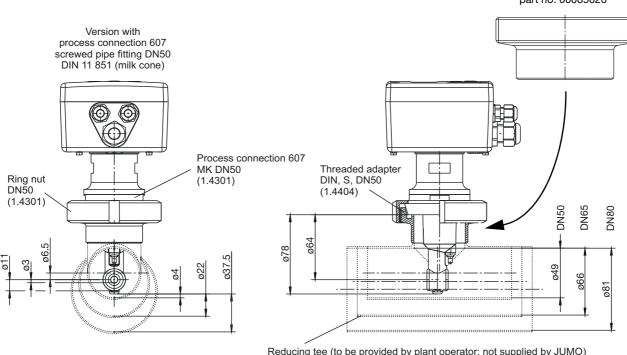
Page 13/17

# Mounting examples



DN	ø D	L	Н	Material	Maximum temperature	Part no.
32	40	98	172	PVC	+60 °C	00439247
40	50	118	177	FVC		00439249
32	40	88	179		+80 °C	00449511
40	50	102	181	PP		00449514
50	63	124	181			00449516

Weld-on threaded pipe adapter DN50, DIN 11 851 (mating component for proc. connection 607), part no. 00085020



Reducing tee (to be provided by plant operator; <u>not</u> supplied by JUMO) DIN, short, SSS, DN50/50, DN65/50, DN80/50 (1.4301)

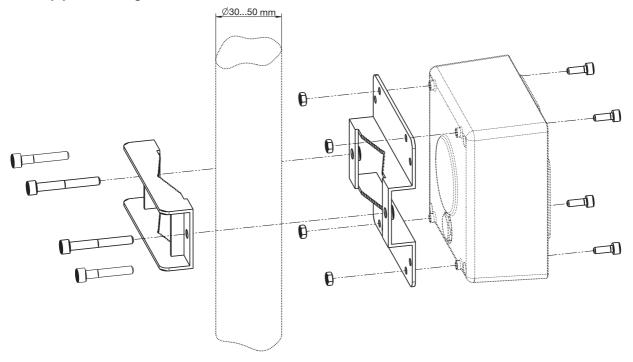
Delivery address: Mackenrodtstraße 14 36039 Fulda, Germany Postal address: 36035 Fulda, Germany Phone: +49 661 6003-0 Fax: +49 661 6003-607 Email: mail@jumo.net Internet: www.jumo.net JUMO Instrument Co. Ltd. JUMO House Temple Bank, Riverway Harlow, Essex CM 20 2DY, UK Phone: +44 1279 63 55 33 Fax: +44 1279 62 50 29 Email: sales@jumo.co.uk Internet: www.jumo.co.uk JUMO Process Control, Inc. 6733 Myers Road East Syracuse, NY 13057, USA Phone: +1 315 437 5866 Fax: +1 315 437 5860 Email: info.us@jumo.net Internet: www.jumousa.com



Data Sheet 202755

Page 14/17

# Kit for pipe mounting



Delivery address: Mackenrodtstraße 14 36039 Fulda, Germany Postal address: 36035 Fulda, Germany Phone: +49 661 6003-0 Fax: +49 661 6003-607 Email: mail@jumo.net Internet: www.jumo.net

JUMO Instrument Co. Ltd. JUMO House Temple Bank, Riverway Harlow, Essex CM 20 2DY, UK Phone: +44 1279 63 55 33 Fax: +44 1279 62 50 29 Email: sales@jumo.co.uk Internet: www.jumo.co.uk

JUMO Process Control, Inc. 6733 Myers Road East Syracuse, NY 13057, USA Phone: +1 315 437 5866 Fax: +1 315 437 5860 Fax: Email: info.us@jumo.net Internet: www.jumousa.com



Data Sheet 202755

Page 15/17

# Order details: CTI-500 as "Head transmitter"

			(1)	Basic type
		202755		JUMO CTI-500 - Inductive transmitter/switching device for conductivity/concentration and temperature
			(2)	Basic type extensions
		10		head transmitter without display/keypad <sup>a</sup>
		15		head transmitter with display/keypad
			(3)	Process connection
о	о	168		PVC union nut G1 <sup>1</sup> / <sub>2</sub> A <sup>b,c</sup>
о	о	169		stainless steel union nut G1 <sup>1</sup> / <sub>2</sub> A <sup>b</sup>
о	о	607		screwed pipe fitting DN50, DIN 11 851(MK DN50, milk cone)
о	о	617		clamp connection 2 <sup>1</sup> / <sub>2</sub> ", ISO 2852 <sup>d</sup>
о	о	690		SMS 2"
			(4)	Immersion length
о	о	0		see dimensions
			(5)	Electrical connection
о	о	82		cable glands
о	о	83		M12 plug/socket connectors (instead of the cable glands) <sup>e</sup>
о	о	84		two M16 cable glands and one blind grommet
			(6)	Extra codes
x	х	000		no extra code
o	о	268		internal temperature sensor
о	о	768		cell material PVDF <sup>f</sup>
о	о	844		supply 24 AC V ±10%

<sup>a</sup> The PC setup program is required for programming the instrument, see accessories

b Special tee is not included in delivery, see accessories Maximum temperature of medium: 60 °C с

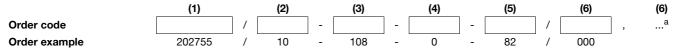
d

Mounting items (mounting brackets) do not come with delivery. If required, please include in your order (accessories) е

If required, order 1 set M12 plug / socket connectors, see accessories Only with process connections 168 and 169, in combination with extra code 268 f

x = standard

o = available as an option



<sup>a</sup> List extra codes in sequence, separated by commas

Delivery address: Mackenrodtstraße 14 36039 Fulda, Germany 36035 Fulda, Germany Postal address: Phone: +49 661 6003-0 Fax: +49 661 6003-607 Email: mail@jumo.net Internet: www.jumo.net

JUMO Instrument Co. Ltd. JUMO House Temple Bank, Riverway Harlow, Essex CM 20 2DY, UK Phone: +44 1279 63 55 33 Fax: +44 1279 62 50 29 Email: sales@jumo.co.uk Internet: www.jumo.co.uk

JUMO Process Control, Inc. 6733 Myers Road East Syracuse, NY 13057, USA Phone: +1 315 437 5866 Fax: +1 315 437 5860 Fax: Email: info.us@jumo.net Internet: www.jumousa.com



Data Sheet 202755

Page 16/17

# Order details: CTI-500 as "Transmitter with separate sensor"

					(1)	Basic type
				202755		JUMO CTI-500 - Inductive transmitter/switching device for
						conductivity/concentration and temperature
					(2)	Basic type extensions
				20		transmitter without display/keypad (without sensor) <sup>a,b</sup>
	25			25		transmitter with display/keypad (without sensor) <sup>b</sup>
	60			60		transmitter without display/keypad including sensor (cable length: 10 m) <sup>a</sup>
	65			65		transmitter with display/keypad including sensor (cable length: 10 m)
				80		replacement sensor with a 10 m long cable without transmitter <sup>b,c</sup>
					(3)	Process connection
х	х			000		not available
		0	0 0	168		PVC union nut G1 <sup>1</sup> / <sub>2</sub> A (media temperature: 60 °C max.) <sup>d,e</sup>
		0	0 0	169		stainless steel union nut G1 <sup>1</sup> / <sub>2</sub> A <sup>d</sup>
		0	0 0	607		screwed pipe fitting DN50, DIN 11 851(MK DN50, milk cone)
		0	0 0	617		clamp connection 2 <sup>1</sup> / <sub>2</sub> ", ISO 2852 <sup>c</sup>
		0	0 0	690		SMS 2"
		0	0 0	706		immersion model
					(4)	Immersion length
x	х			0		not available
		0	0 0	500		500 mm
		0	0 0	1000		1000 mm
		0	0 0	1500		1500 mm
		0	0 0	2000		2000 mm (max. length)
		0	0 0	XXXX		special length (in 250 mm steps; e.g. 0250; 0750; 1250; 1750)
					(5)	Electrical connection
			х	21		attached cable with M12 socket connector on separate sensor
o	0	0	0	82		cable glands on the operating unit
o	0	0	0	83		M12 plug/socket connectors on operating unit <sup>f</sup>
о	0	0	0	84		two cable glands and one blind grommet
					(6)	Extra codes
x	x	x	x x	000		no extra code
-	-	0	0 0	268		internal temperature sensor
		0	0	768		cell material PVDF <sup>g</sup>
о	0	0 0	о	844		supply voltage 24 V AC

а

The PC setup program is required for programming the instrument, see accessories A calibration kit is absolutely essential for commissioning. If required, please include in your order (accessories) b с

Mounting items (union/ring nuts, mounting brackets) do not come with delivery. If required, please include in your order (accessories) d

Special tee is not included in delivery е

Maximum temperature of medium: 60 °C f

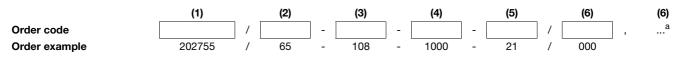
If required, order 1 set M12 plug / socket connectors, see accessories

g Only with process connections 168 and 169, in combination with extra code 268

x = standard

0 = available as an option

- = not available



<sup>a</sup> List extra codes in sequence, separated by commas

 Delivery address:
 Mackenrodtstraße 14 36039 Fulda, Germany

 Postal address:
 36035 Fulda, Germany

 Phone:
 +49 661 6003-0

 Fax:
 +49 661 6003-607

 Email:
 mail@jumo.net

 Internet:
 www.jumo.net

 JUMO Instrument Co. Ltd. JUMO House Temple Bank, Riverway Harlow, Essex CM 20 2DY, UK Phone: +44 1279 63 55 33 Fax: +44 1279 62 50 29 Email: sales@jumo.co.uk Internet: www.jumo.co.uk JUMO Process Control, Inc. 6733 Myers Road East Syracuse, NY 13057, USA Phone: +1 315 437 5866 Fax: +1 315 437 5860 Email: info.us@jumo.net Internet: www.jumousa.com



Data Sheet 202755

Page 17/17

## Stock items (shipment: 3 days after receipt of order)

Туре	Part no.
202755/10-168-0-82/000	00445842
202755/15-168-0-82/000	00445843
202755/15-607-0-82/000	00445845

## Production items (shipment: 10 days after receipt of order)

Туре	Part no.
202755/65-607-0-82/000	00445840

# Accessories

Туре		Part no.
Weld-on threaded adapter DN50, DIN 11 851 (mating compor	nent for process connection -607)	00085020
Special tee DN32, PVC, including threaded socket <sup>a</sup>	max. 60 °C, mating component for	00439247
Special tee DN40, PVC, including threaded socket <sup>a</sup>	process connection -168	00439249
Union nut G1 1/2, PVC		00439199
Union nut G1 1/2, stainless steel		00452039
Ring nut DN50, DIN 11 851		00343368
Ring nut SMS DN2"		00345162
Flange DN32, material: PP <sup>b</sup>		00083375
Flange DN50, material: PP <sup>b</sup>		00083376
Kit for pipe mounting, stainless steel		00515128
Kit for DIN rail mounting		00459903
Shackle for CTI-500 sensor and immersion fitting with diameter	er 40 mm	00453191
M12 socket connector, 5-pole, straight, for assembly by user	bly by user necessary for versions 202755/xx-xxx-xxxx-83/xxx	00444313
M12 plug connector, 8-pole, straight, for assembly by user		00444307
M12 socket connector, 8-pole, straight, for assembly by user	replacement part for sensor 202755/80	00444312
PC setup software for JUMO CTI-500		00447634
PC interface cable with TTL / RS232 converter and adapter (s	erial connection cable)	00350260
PC interface cable with USB / TTL converter and two adapters	s (USB connection cable)	00456352
Switched-mode power supply for DIN rail mounting, Type PS5R-A24	input voltage: AC 100 to 240 V / 50 to 60 Hz output voltage: DC 24 V, 0.3 A	00374661
Cover with LC display and keypad (facilitates the programmin	g of transmitters without display and keypad)	00443725
Special tee DN32, PP <sup>a</sup>		00449511
Special tee DN40, PP <sup>a</sup>	including threaded socket (max. 80 °C), mating component for process connection -169	00449514
Special tee DN50, PP <sup>a</sup>		00449516
Calibration kit (for calibrating a replacement transmitter or rep	lacement sensor)	00459436
M12 plug/socket connectors set, suitable for electrical conne	ction 83	00529482

Additional concentration curves for the usual acids and lyes (20 interpolation points in tabular form),	on request
for entry on the CTI-500 through the setup program.	

<sup>a</sup> with anti-rotation lug - the cell can only be installed in the correct orientation

<sup>b</sup> only in conjunction with a separate sensor in the immersion version 202755/60-706-... or 202755/65-706-... or 202755/80-706-...